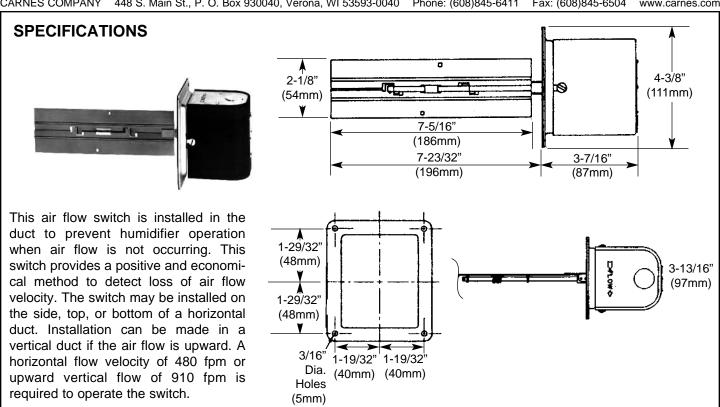


SPECIFICATIONS AND INSTALLATION

IP [English] Dimensions SI (Metric) In Parentheses

MODEL HXAAF AIR FLOW SWITCH, VELOCITY TYPE

CARNES COMPANY 448 S. Main St., P. O. Box 930040, Verona, WI 53593-0040 Phone: (608)845-6411 Fax: (608)845-6504



INSTALLATION_

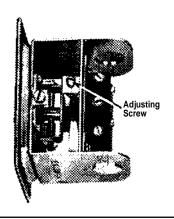
LOCATION

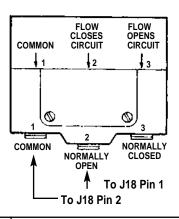
Wherever possible, the air flow switch should be installed in a horizontal duct. Avoid downstream locations too close to elbows, dampers, fans, or other areas of excessive turbulence.

Avoid running control wiring near high voltage primary wires.

ADJUSTMENT

The adjustment screw is factory set for minimum flow velocities. To obtain higher velocities before the switch is actuated, turn adjusting screw in clockwise direction.





AIR FLOW SWITCH WIRING

